

**Doc No: EH2 Sample Stage** 

Issue: 02

**Date: 12 August 2014** 

Page: 1 of 4

## **Experimental Hutch 2 Sample Stage**

# 1.1. Sample Table

Depending on the sample weight and height, six different sample table configurations are available. For details, please refer to Table 1.1.

**Table 1: Sample Table Configurations** 

	Sample geometry			Motions			
Overall sample category	Maximum weight capacity [kg]	Vertical travel [mm]	Scannable sample height [mm]: 1) white beam 2) monochromatic beam	Base translation along horizontal axis perpendicular to beam [mm]	Base rotation around vertical axis	Base tilt around axis perpendicular to incoming beam	Interface plate
Light, small size	50	+/-500	1) 0 - 790 2) 0 - 840	Tomo: NA Else: +/-500	360°	Tomo: NA Else: +/-2	Square, 600x600mm, M6 threads at 25mm pitch
Light, medium size	50	+/-500	1) 0 -430 2) 0 - 480	Tomo: NA Else: +/-500	360°	Tomo: NA Else: +/-2	Square, 600x600mm M6 threads at 25mm pitch
Heavy, large size	2000	+/-500	1) 400 -1400 2) 450 - 1450	Tomo: NA Else: +/-500	360°	+/-2°	Round, diam. 1000mm, M16 threats at 100mm pitch, centred



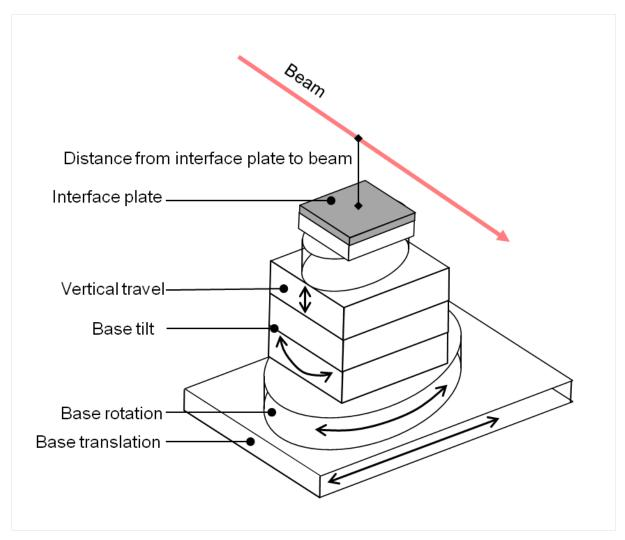
Doc No: EH2 Sample Stage

Issue: 02

Date: 12 August 2014

Page: 2 of 4

Figure 1: Sample table schematic





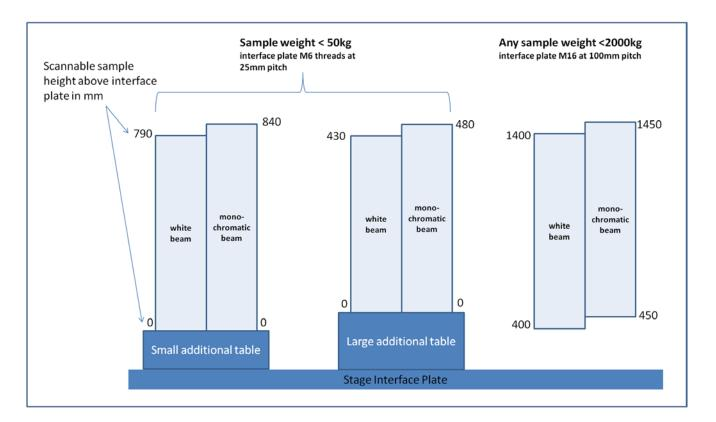
Doc No: EH2 Sample Stage

Issue: 01

Date: 12 June 2014

Page: 3 of 4

## 1.2. Scannable sample height above the interface plate





Doc No: EH2 Sample Stage

Issue: 01

Date: 12 June 2014

Page: 4 of 4

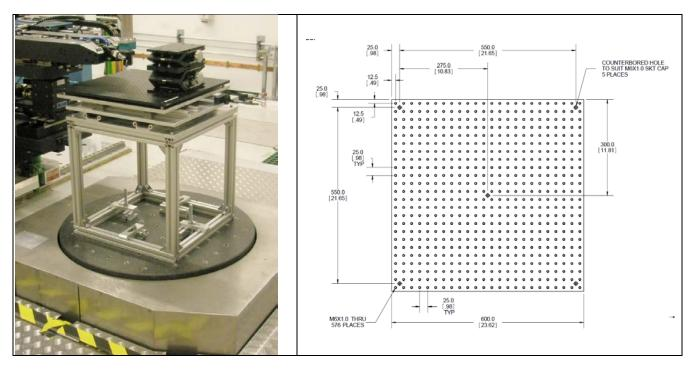
### 1.3. Interface Plates

Depending on the table configuration, the following interface plates are available for the sample stage:

- Option 1: square, 600mm x 600mm, M6 threads at 25mm pitch, centred
- Option 2: round, diameter 1000mm, M16 threads at 100mm pitch, centred

#### **Option 1:**

Figure 2: Sample table interface plate option 1: a) picture of square interface plate on table dimensions



#### **Option 2:**

Figure 3: Sample table interface plate option 2: a) picture of round interface plate, b) drawing incl. dimensions

