A Versatile Liquid-Macrojet and Droplet Cell for Operando Monitoring of **Multiphase Systems using XAS: Design Considerations and Advantages**

Sin-Yuen Chang,^{1,2} Thokozile A. Kathyola,² Arturs Pugejs,² Elizabeth A. Willneff,³ Colin Willis,⁴ Paul Wilson,⁴ Peter J. Dowding,⁴ Giannantonio Cibin,¹ Anna B. Kroner,¹ Elizabeth J. Shotton,¹ Sven L. M. Schroeder^{1,2}

¹Diamond Light Source, Harwell Science and Innovation Campus, Didcot, Oxfordshire OX11 0DE, UK. ²School of Chemical and Process Engineering, University of Leeds, Leeds LS2 9JT, UK. ³School of Design, University of Leeds, Leeds LS2 9JT, UK. ⁴Infineum UK, P.O. Box 1, Abingdon, Oxfordshire OX13 6BB, UK

Aim

- Demonstrate a windowless cell design for application in the tender X-ray range.
- Perform a proof-of-principle experiment: *operando* monitoring of Ca(OH)₂ carbonation using XAFS.

Motivations

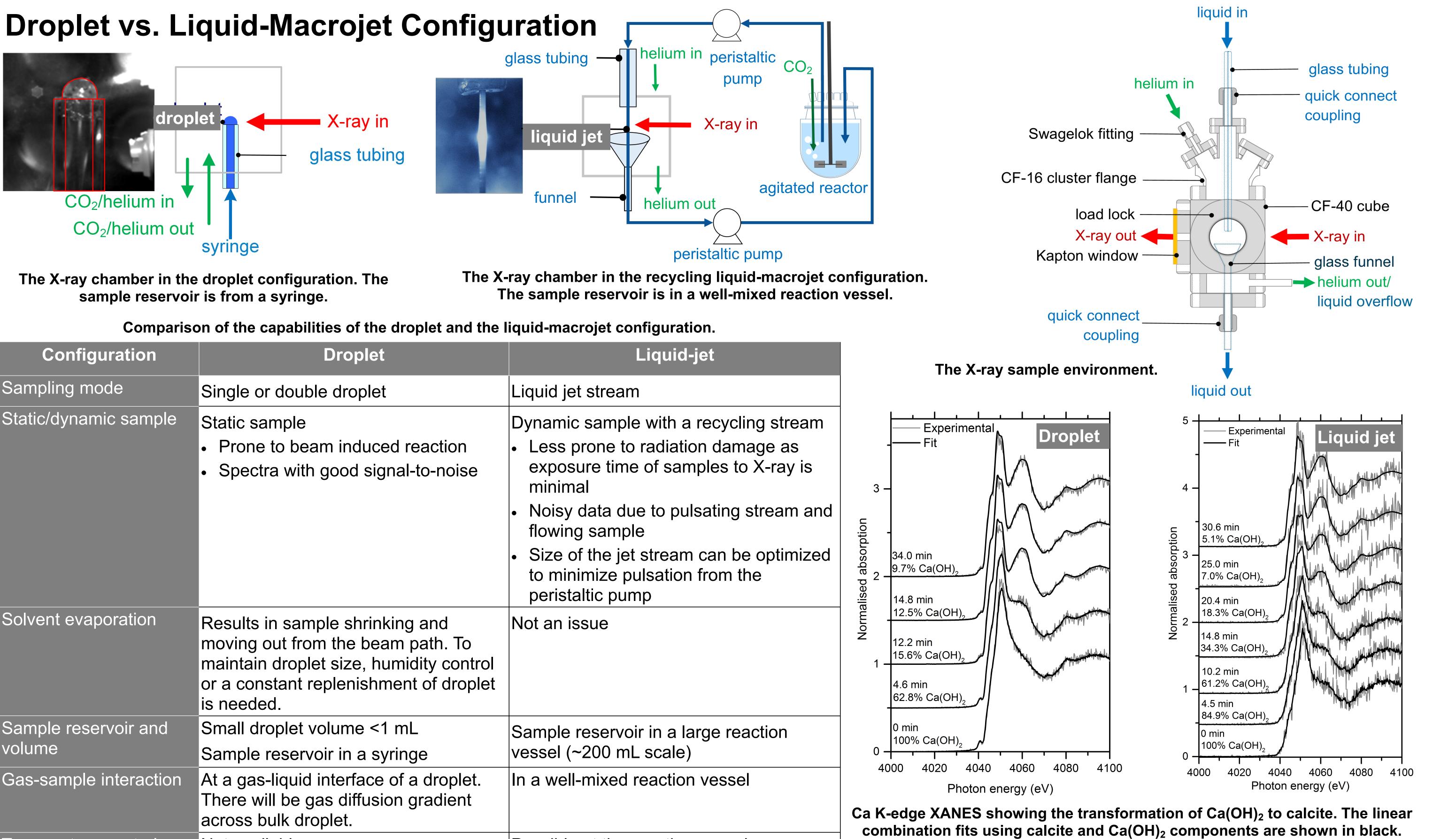
- Tender X-ray range (~2-5 keV) has multidisciplinary relevance in chemistry, biology, physics, nanoscience, environmental, materials and engineering.
- Probes K-edges of elements from Na to Ca as well as L-edges of Zn to Cs.
- Conventional windowed liquid phase sample environments e.g. flow cell, microfluidic cells have many limitations.
 - Deposition of samples on window material are the measurements representative of the reaction mixture?

Description of the Cell

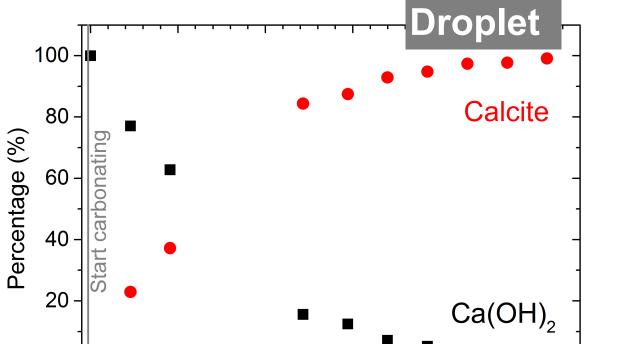
- The cell is made out of standard vacuum parts.
- The cell should sample in either droplet or liquid-macrojet (8 mm) configuration.
- Accessible energy range: hard and tender X-rays down to ~2 keV (with He environment)
- A windowless design should enable *operando* monitoring of a multiphase gas|liquid| (solid) reaction and eliminates the possibility of measuring artefacts as a result of sample deposition on X-ray windows.

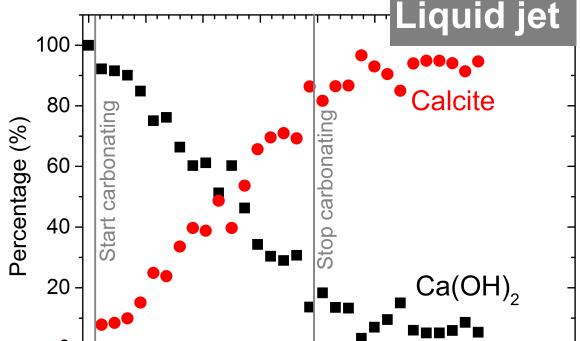
Experimental

- Beamline: B18, the QEXAFS beamline at Diamond Light Source
- Energy: Ca K-edge (4 keV)
- Detection mode: fluorescence-yield
- Viscous liquids could cause pressure build up and burst windows.
- Restricted scope for design of *in situ* or *operando* reactor less flexibility towards realistic operating conditions (temperature, pressure, gas|liquid|solid systems).
- Model system: carbonation of aqueous Ca(OH)₂ system. 20 mM Ca(OH)₂ solution in water for the droplet configuration; 75 mM Ca(OH)₂ aqueous suspension for the liquid jet configuration.



| | Prone to beam induced reaction Spectra with good signal-to-noise | Less prone to radiation damage as exposure time of samples to X-ray is minimal Noisy data due to pulsating stream and flowing sample Size of the jet stream can be optimized to minimize pulsation from the peristaltic pump |
|-----------------------------|---|--|
| Solvent evaporation | Results in sample shrinking and moving out from the beam path. To maintain droplet size, humidity control or a constant replenishment of droplet is needed. | Not an issue |
| Sample reservoir and volume | Small droplet volume <1 mL Sample reservoir in a syringe | Sample reservoir in a large reaction vessel (~200 mL scale) |
| Gas-sample interaction | At a gas-liquid interface of a droplet. There will be gas diffusion gradient across bulk droplet. | In a well-mixed reaction vessel |
| Temperature control | Not available | Possible at the reaction vessel |
| Immiscible solvents | Possible to study but in phase separated form. Maximum two solvents (hanging and sessile droplets) | |
| Suspended particles | Possible to study but in a phase separated form | Possible to study in a well-mixed form. Size of the jet stream can be varied to prevent blockage by particulates. |

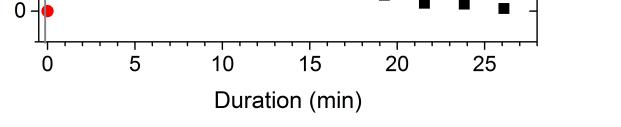


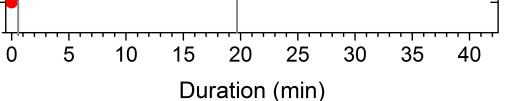


Conclusions

- We have shown how a versatile cell can be constructed to permit windowless probing of dynamic processes in liquid systems by XAS at the Ca K-edge.
- We demonstrated the capabilities of the cell by monitoring the operando time-dependent carbonation of aqueous $Ca(OH)_2$. For both liquid-jet and droplet cell operation, the Ca K-edge XAS data were of sufficient quality to monitor the transformation of Ca(OH)₂ to calcite in the presence of CO_2 .
- The droplet configuration only require a small volume (< mL) of sample. Carbonation reaction occurs at the surface of the droplet. The liquid-macrojet configuration enables carbonation of a multiphase system in a well-mixed reaction vessel with temperature control. A fraction of the reactor content is recycled between an X-ray chamber and the reaction vessel for sampling in a liquid-macrojet mode.
- The ability to probe multiphase system widens the applications of operando XAS beyond catalysis and solution chemistry to studies of complex colloidal systems, including viscous systems and heterogeneous processes such as nucleation and crystallisation.

For more information please visit www.diamond.ac.uk or contact Sin-Yuen Chang at <u>sin-yuen.chang@diamond.ac.uk</u>





The formation of calcite from Ca(OH)₂. Quantified using linear combination fitting.

Acknowledgements

This research was supported by Infineum UK and EPSRC Centre for Doctoral Training in **Complex Particulate Products and Processes** (Grant: EP/L015285/1). The authors are grateful to Diamond Light Source for the beamtime awards (SP14673 and SP17686) at beamline B18. SLMS acknowledges support of the Bragg Centenary Chair by the Royal Academy of Engineering, Infineum UK Ltd and Diamond Light Source. SYC would like to thank Infineum UK, Ltd, AstraZeneca and Diamond Light Source for financial support.



Engineering and Physical Sciences Research Council **UNIVERSITY OF LEEDS**

